## Quarterly Environmental Monitoring and Audit (EM&A) Summary Report for July to September 2022 **ANNEX F** GRAPHICAL PRESENTATION OF CONSTRUCTION PHASE MARINE WATER QUALITY MONITORING RESULTS

HONG KONG OFFSHORE LNG TERMINAL PROJECT

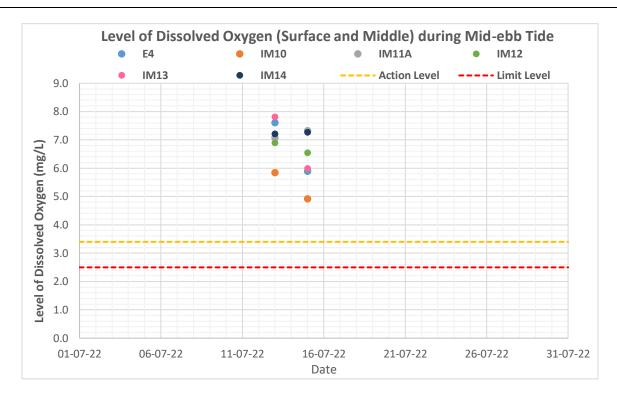


Figure G1a: Levels of Surface and Middle Dissolved Oxygen (mg/L) at control station (E4) and impact stations (IM10-IM14) under Group 4 during mid-ebb tides in July 2022.

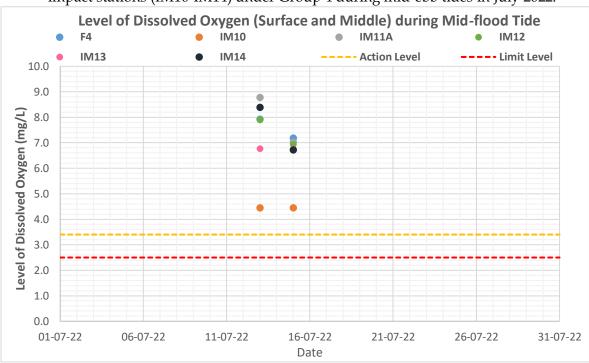


Figure G1b: Levels of Surface and Middle Dissolved Oxygen (mg/L) at control station (F4) and impact stations (IM10-IM14) under Group 4 during mid-flood tides in July 2022.

Data\08 Impact WQ

Date: 31/10/22



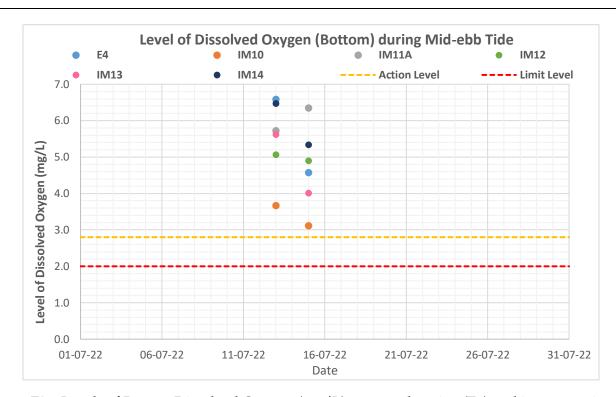


Figure F2a: Levels of Bottom Dissolved Oxygen (mg/L) at control station (E4) and impact stations (IM10-IM14) under Group 4 during mid-ebb tides in July 2022.

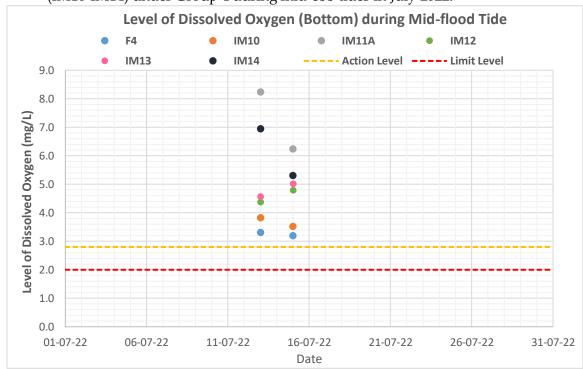


Figure F2b: Levels of Bottom Dissolved Oxygen (mg/L) at control station (F4) and impact stations (IM10-IM14) under Group 4 during mid-flood tides in July 2022.

Data\08 Impact WQ

Date: 31/10/22



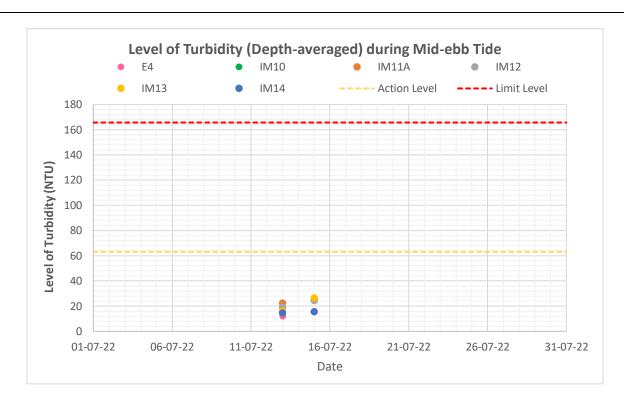


Figure F3a: Levels of Depth-averaged Turbidity (NTU) at control station (E4) and impact stations (IM10-IM14) under Group 4 during mid-ebb tides in July 2022.

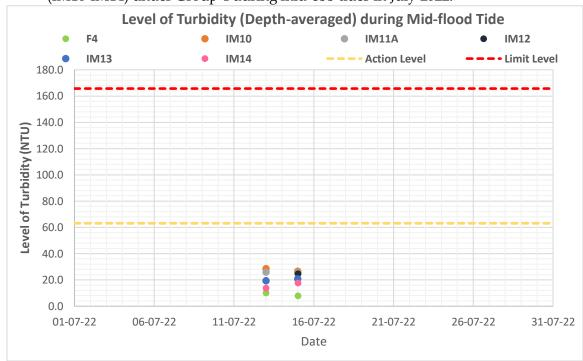


Figure F3b: Levels of Depth-averaged Turbidity (NTU) at control station (F4) and impact stations (IM10-IM14) under Group 4 during mid-flood tides in July 2022.

Data\08 Impact WQ

Date: 31/10/22



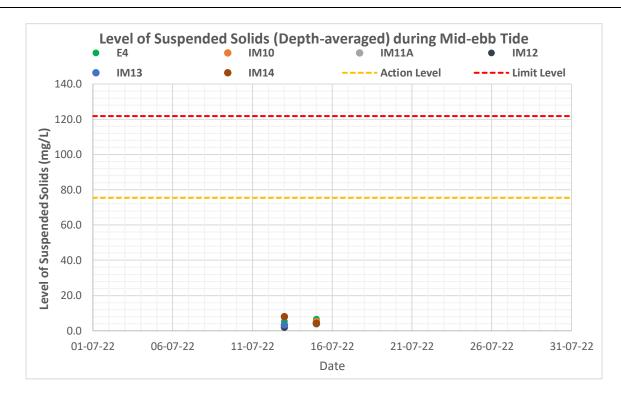


Figure F4a: Levels of Depth-averaged Suspended Solids (mg/L) at control station (E4) and impact stations (IM10-IM14) under Group 4 during mid-ebb tides in July 2022.

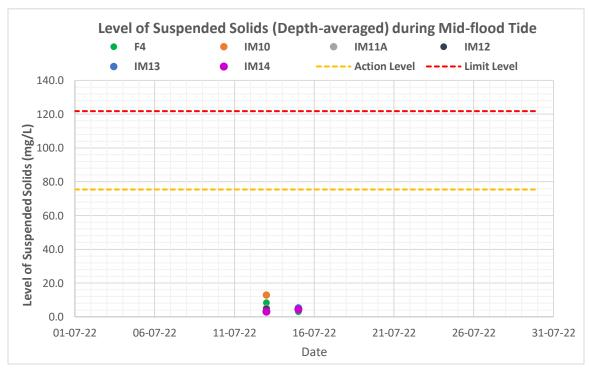


Figure F4b: Levels of Depth-averaged Suspended Solids (mg/L) at control station (F4) and impact stations (IM10-IM14) under Group 4 during mid-flood tides in July 2022.

Data\08 Impact WQ

Date: 31/10/22

